
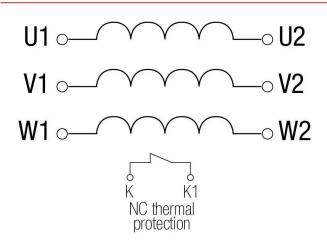
Three-phase line reactors for harmonic filtering with bimetal over-temperature protection resin finished and anti-flash varnished.



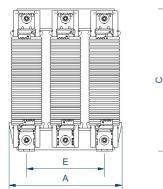
Technical characteristics

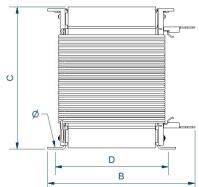
| Rated current | 6,3 A |
|-------------------------|----------------------------|
| Motor rating | 2,2 kW / 3 CV |
| Line voltage | 380 - 460 V |
| Reactor | 4,667 mH (50 Hz) |
| Voltage drop | 4% (50 Hz) |
| Thermal overload factor | 0,05 |
| Frequency | 50/60 Hz |
| Protection degree | IP-00 |
| Cooling | AN |
| Ambient temperature | 45 ⊆C |
| Temperature rise | Class F - 155⁰C |
| Insulation | Clase H - 180 ºC |
| Windings | Class HC - 200 ºC |
| Test voltage | 3 kV (1 min, 50 Hz) |
| Standards | IEC/EN/UNE-EN 60076-6, CE |
| Mounting | Screws |
| Includes | Bimetal thermal protection |
| Weight | 1,9 kg |
| | |

Electric scheme



Dimensions





Dimensions (AxBxCxDxE): 120x74x107x44x100 mm 6Ø

RTLX6.3 | RTLX THREE-PHASE LINE REACTORS

Three-phase line reactors for harmonic filtering with bimetal over-temperature protection resin finished and anti-flash varnished.

Features

Reactor

Anti-flash varnish finish, offering:

- Protection against corrosive environments
- Increase of electrical isolation
- High compression capacity
- Reduction of noise level
- Increase of product's lifespan

Safety class I

Includes thermal protection against overtemperatures Possibility of tailor-made manufacturing Technical remarks about the use of line reactors:

• Reduction of the current harmonics generated by the equipment, reducing current consumption and improving power factor

- Reduction of the peak factor of the current wave, increasing equipment's lifespan
- Attenuation of the microcuts of the feeding voltage produced by the converter, source of the bad functioning of computers, robots and other equipments

Downloads